


Chapter 3. Best Friends



0332CH03




Let us read





There were four friends — Circle, Square, Triangle and Rectangle. One day there began a fight between the friends. Each of them said they were the best.

Circle said, “I am the best! I am round and beautiful. I have no sharp edges. Children use me to draw a smiling face. There are so many beautiful things in my shape. I am the best!”



The other shapes refused to agree with the circle. Square then said, “I am the best! I have four sides and all of them are equal in size. Children eat many sweets which are square in shape. I look very beautiful and so I am the best.”



After listening to this, Triangle said in a loud voice, “I am the best! Just look at me! I am so beautiful. I have three sides. Children use me to draw mountains. They enjoy many yummy snacks in my shape. So, I am the best!”

Listening to the other three friends, Rectangle laughed aloud. “Of course not. No one can be better than me. I have four sides. Two are equally long and two are equally short. I look so beautiful. Children enjoy biscuits and chocolates in rectangle shape. They also use so many things in my shape. I am the best!” said the rectangle.



What do you think will happen now?




The friends could not decide who was the best among them. They decided to ask the first person they meet.

After some time, they met a star. They stopped her and told her of their fight. They asked her to decide who was the best among them.



A vertical strip of various colorful objects including a house, cake, flag, hanger, umbrella, watermelon, envelope, book, and pencil.



A colorful illustration featuring two butterflies and several flowers. The top butterfly has yellow wings with large red spots and a black body. The bottom butterfly has blue wings with green spots and a black body. They are surrounded by stylized flowers in pink, orange, and yellow, and green foliage.



Answer the following.

1. Who were the four friends?

2. Why were they fighting?

3. Who helped them to end their fight?

4. What lesson did the friends learn in the end?

5. Write 'T' for true and 'F' for false.

a) The circle does not have sharp edges. _____

b) A square has four sides but not all of them are equal in size. _____

c) The triangle has two sides _____

d) The friends could decide who was the best among them. _____

6. Who is your friend? What are the things you can do when your friend helps you?

7. Look around you. Talk about the shapes of what you see.





Divide into groups of 5.

Each of you will be one character in the story — circle, square, triangle, rectangle and the star.

Take turns and read out the story.

Enjoy by adding actions to what you say.



Read the following lines.

A pigeon and an ant became friends.



Notice that we used 'a' before pigeon and 'an' before 'ant'.

We use 'a' before singular nouns that begin with consonants. 'An' is used before singular nouns that begin with vowel sounds (a, e, i, o, u). Using this information, fill up the following blanks.



A. Fill in the blanks using 'a'.

1. _____ dog is barking at the postman.
2. My mother gives chapattis to _____ cow everyday.
3. In summers, _____ sparrow builds its nest on the mango tree near our house.

Note to the teacher

Help learners recall the consonants and vowels of the English alphabet.

B. Fill in the blanks using 'an'.

1. I saw _____ eagle yesterday.
2. Maya bought _____ umbrella for the monsoon.
3. _____ ice-cream man brings his cart in the evenings.




C. Fill in the blanks using 'a' or 'an'.

1. _____ brown hen laid _____ egg.
2. _____ eagle sat on _____ building.
3. Mary ate _____ apricot, _____ *chikoo* and _____ orange.



A. Paste a picture of your friend.



B. Write a few lines about your friend by filling in the blanks.

My Friend

1. My friend's name is _____.
2. He/She is a boy/girl.
3. He/She is _____ years old.
4. His/Her favourite colour is _____.
5. He/She likes to play _____.
6. He/She wants to become _____.


I love my friend.



A. Use the space given below to draw the four friends you met in Chapter 3.

A large, empty rectangular box with a black border, intended for drawing. A faint watermark "© NCERT not to be republished" is visible across the box.

- A. Draw pictures using the four friends mentioned in Chapter 3. You can use the pictures given below for ideas.**





Fun with Words

What do You do?

Who are you?

And what do you do?

We are birds.

We chirp and sing.




Who are you?

And what do you do?

We are monkeys.

We jump and swing.



Who are you?

And what do you do?

We are dogs.


We run and bark.




Who are you?
And what do you do?
We are cats.
We mew in the dark.



Who are you?
And what do you do?
We are elephants.
We raise our trunks.



Who are you?
And what do you do?
We are lions.
We roar and hunt.



Note to the teacher

Draw attention to the action words mentioned in the rhyme.

